



UNIVERSITÀ
DEGLI STUDI
FIRENZE

FLORE

Repository istituzionale dell'Università degli Studi di Firenze

Supersolid vortex crystals in rydberg-dressed bose-einstein condensates

Questa è la Versione finale referata (Post print/Accepted manuscript) della seguente pubblicazione:

Original Citation:

Supersolid vortex crystals in rydberg-dressed bose-einstein condensates / Henkel N.; Cinti F.; Jain P.; Pupillo G.; Pohl T.. - In: PHYSICAL REVIEW LETTERS. - ISSN 1092-0145. - ELETTRONICO. - 108:(2012), pp. 0-0. [10.1103/PhysRevLett.108.265301]

Availability:

The webpage <https://hdl.handle.net/2158/1194705> of the repository was last updated on 2020-05-24T18:07:24Z

Published version:

DOI: 10.1103/PhysRevLett.108.265301

Terms of use:

Open Access

La pubblicazione è resa disponibile sotto le norme e i termini della licenza di deposito, secondo quanto stabilito dalla Policy per l'accesso aperto dell'Università degli Studi di Firenze (<https://www.sba.unifi.it/upload/policy-oa-2016-1.pdf>)

Publisher copyright claim:

La data sopra indicata si riferisce all'ultimo aggiornamento della scheda del Repository FloRe - The above-mentioned date refers to the last update of the record in the Institutional Repository FloRe

(Article begins on next page)

Supersolid Vortex Crystals in Rydberg-Dressed Bose-Einstein Condensates

N. Henkel,¹ F. Cinti,^{1,2} P. Jain,² G. Pupillo,^{3,4} and T. Pohl¹

¹Max Planck Institute for the Physics of Complex Systems, 01187 Dresden, Germany

²Department of Physics, University of Alberta, Edmonton, Alberta, Canada

³IQOQI and Institute for Theoretical Physics, University of Innsbruck, 6020 Innsbruck, Austria

⁴ISIS (UMR 7006) and IPCMS (UMR 7504), Université de Strasbourg and CNRS, Strasbourg, France

(Received 24 November 2011; published 26 June 2012)

We study rotating quasi-two-dimensional Bose-Einstein condensates, in which atoms are dressed to a highly excited Rydberg state. This leads to weak effective interactions that induce a transition to a mesoscopic supersolid state. Considering slow rotation, we determine its superfluidity using quantum Monte Carlo simulations as well as mean field calculations. For rapid rotation, the latter reveal an interesting competition between the supersolid crystal structure and the rotation-induced vortex lattice that gives rise to new phases, including arrays of mesoscopic vortex crystals.

DOI: 10.1103/PhysRevLett.108.265301

PACS numbers: 67.80.K-, 32.80.Ee, 32.80.Qk, 32.80.Rm

Superfluidity, i.e., the frictionless flow of a liquid, is one of the most spectacular manifestations of quantum mechanical behavior on a macroscopic scale. Generally, superfluidity can be characterized from the response of a many-body system to a slow, externally imposed rotation. A classical fluid enclosed in a rotating vessel will be dragged along and eventually rotate with it. A superfluid, on the other hand will, due to a lack of viscosity, remain stationary and for sufficiently fast rotation form quantized vortices that arrange on a regular lattice [1,2]. Superfluidity has long been speculated to occur even in solid states of matter, combining the seemingly antithetical qualities of crystalline order and nondissipative flow [3–5]. Recent experimental evidence for such a peculiar supersolid phase in ⁴He crystals [6,7] has sparked an intense debate about its physical origin, which however remains controversial [8].

On the other hand, ultracold gases have emerged as a powerful laboratory to study a diverse range of many-body problems, including discrete supersolid states in optical lattices [9]. A promising route to the observation of *continuous* supersolids has been recently laid out [10,11], on the basis of off-resonant dressing of atomic Bose-Einstein condensates (BECs) to high-lying Rydberg states [12–16]. The effective atomic interactions resulting from such a Rydberg dressing provide a clean realization of a simple model for supersolidity [17]. Given the range of available techniques for accurate probing of BECs [18] and recent advances in the manipulation of cold Rydberg atoms [19], this approach holds promise for the observation of supersolidity under well-defined and highly controllable conditions.

In this Letter, we explore the possibility for creating and detecting mesoscopic supersolids in confined, Rydberg-dressed BECs by probing their response to forced trap rotations. For infinitesimally small rotation frequencies, large-scale simulations demonstrate that crystalline order and superfluidity (see Fig. 1) persist at well-accessible temperatures, enabling supersolid creation in cold atom

experiments. Combining the results from first-principle quantum Monte Carlo (QMC) simulations and mean field calculations, we reveal a universal behavior of the crystal-line ordering and the superfluidity that enables simple estimates of the system behavior over a wide range of

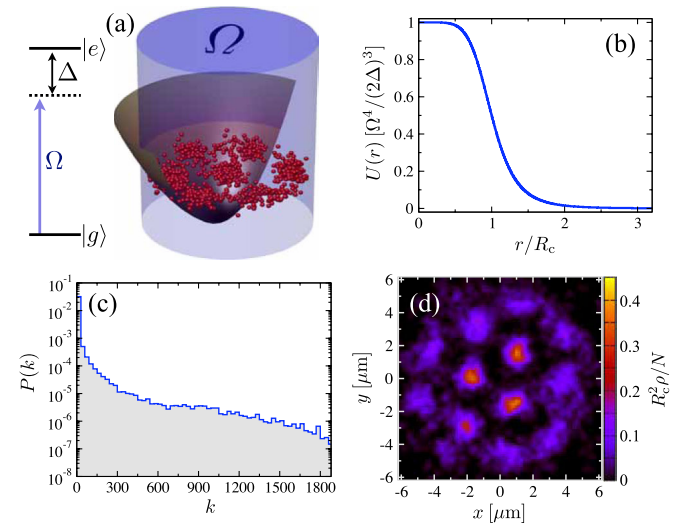


FIG. 1 (color online). (a) Schematics of the considered setup in which the ground states ($|g\rangle$) of condensed atoms are off-resonantly coupled to high-lying Rydberg states ($|e\rangle$) with a large laser detuning Δ and a small Rabi frequency $\Omega \ll \Delta$. The resulting effective interaction, shown in (b) can lead to the formation of mesoscopic supersolids in a quasi-two-dimensional condensate, exemplarily shown in panels (c) and (d). The extended plateau of the histogram $P(k)$ of k -particle permutations, shown in (c) indicates a large superfluid fraction, whereas the density shown in (d) demonstrates crystallization. The results correspond to $N = 3000$ rubidium atoms confined in a trap with $\omega_{tr}/2\pi = 125$ Hz and dressed to Rb($50S_{1/2}$) Rydberg states with realistic laser parameters of $\Delta/2\pi = 75$ MHz and $\Omega/2\pi = 2.2$ MHz. The depicted QMC results yield a large superfluid fraction $f_s = 0.51(4)$ for an experimentally accessible temperature of $T = 42$ nK.

experimentally relevant conditions. At higher frequencies, the rotation induces drastic structural changes due to an interesting competition between the vortex lattice, controlled by short-range collisions, and the supersolid crystal arising from the finite-range Rydberg interactions.

A Rydberg-dressed BEC is a gas of Bose-condensed atoms whose ground state $|g\rangle$ is far off-resonantly coupled to a highly excited Rydberg state $|e\rangle$ with a Rabi frequency $\Omega \ll \Delta$ much less than the corresponding laser detuning Δ [see Fig. 1(a)] [10–14]. Specifically, we consider two-photon coupling to $nS_{1/2}$ Rydberg states of alkalines which leads to an effective interaction [10]

$$W(r) = \frac{\tilde{C}_6}{R_c^6 + r^6} \quad (1)$$

between the dressed ground-state atoms, where $\tilde{C}_6 = (\frac{\Omega}{2\Delta})^4 C_6$, $R_c = (C_6/2\hbar\Delta)^{1/6}$, and C_6 is the strength of the van der Waals interaction between Rydberg atoms [20]. At large distances $r \gg R_c$, the interaction resembles the Rydberg–Rydberg atom interaction C_6/r^6 , suppressed by a factor $(\Omega/2\Delta)^4$ since only a small Rydberg-state fraction $(\Omega/2\Delta)^2$ is admixed to the ground state. At small distances the dipole blockade [21] prevents two-atom dressing, such that $W(r)$ saturates to a value of $(\frac{\Omega}{2\Delta})^3 \hbar\Omega$, independently of the addressed Rydberg state [see Fig. 1(b)].

We consider quasi-two-dimensional condensates [22,23] that are strongly confined along the z direction. Transversely, the atoms are weakly confined in a harmonic trap with a frequency ω_{tr} . Scaling lengths by the oscillator length $l = \sqrt{\hbar/m\omega_{\text{tr}}}$ (m is the atomic mass) and frequencies by ω_{tr} , we obtain the following Hamiltonian in the rotating frame

$$\hat{H} = -\frac{1}{2} \sum_i \tilde{\nabla}_i^2 + \frac{1}{2} \sum_i (\tilde{r}_i^2 - \Omega \tilde{L}_{z,i}) + \sum_{i < j} \frac{\alpha}{r_c^6 + |\tilde{\mathbf{r}}_i - \tilde{\mathbf{r}}_j|^6} + \gamma \delta(\tilde{\mathbf{r}}_i - \tilde{\mathbf{r}}_j), \quad (2)$$

where $\gamma = \sqrt{8\pi}a_s/l_z$ is the effective strength of the contact interaction due to s -wave collisions with scattering length a_s , $\alpha = m\tilde{C}_6/(\hbar^2 l^4)$, $r_c = R_c/l$, Ω is the rotation frequency in units of the trapping frequency, $\tilde{\mathbf{r}}_i = \mathbf{r}_i/l$ is the scaled position of the i th atom, and $\tilde{L}_{z,i}$ denotes the corresponding angular momentum operator.

Focusing on the effects of the Rydberg interactions, we first assume $\gamma = 0$ and investigate the stationary ($\Omega = 0$) equilibrium thermodynamics of \hat{H} by QMC simulations [24] based on the continuous-space Worm algorithm [25]. Fig. 1(d) shows the computed density profile for a large number ($N = 3000$) of rubidium atoms at a temperature $T = 42$ nK coupled to $\text{Rb}(50S_{1/2})$ Rydberg states with $\Omega/2\pi = 2.2$ MHz and $\Delta/2\pi = 75$ MHz. The formation of a self-assembled droplet crystal is evident. Note that the experimentally relevant parameters correspond to very weak interactions $k_B^{-1}W(r) < k_B^{-1}\hbar\Omega^4/(2\Delta)^3 \sim 10^{-1}$ nK $\ll T$. In this weak coupling limit, crystallization nevertheless occurs due to the presence

of many atoms in each blockade sphere, forming a solid of liquid droplets with collectively enhanced interactions. On the other hand, the average number of Rydberg excitations in each droplet is only ~ 0.04 , which diminishes Rydberg state decay [10,13] and renders many-body effects that tend to counteract the binary interaction (1) [26], unimportant.

In addition, the QMC simulation yields a large superfluid fraction of $f_s \approx 0.5$, showing that the observed mesoscopic crystal is indeed a supersolid. f_s corresponds to the fraction of atoms that decouples from a vanishingly small trap rotation, such that $f_s = 1 - I_{\text{qm}}/I_c$, where I_c and I_{qm} are the classical and the actual (i.e., quantum mechanical) moments of inertia that can be computed with QMC simulations [27]. The finite value of f_s is also indicated in Fig. 1(c) by the extended plateau of the probability $P(k)$ that k particles exchange within the system. $P(k)$ is finite for all $k \leq N$ in a superfluid but drops to zero in a classical crystal [28].

The large superfluid fraction arises from the extended inner plateau of the interaction potential (1), which can accommodate a large number of atoms that maintain a sizable superfluid fraction, even in the defect-free droplet crystals discussed in this work. As a result, the superfluidity does not critically depend on the size and specific structure of the mesoscopic crystals and, in particular, stays finite in the thermodynamic limit of infinitely large systems (see Supplemental Material [29]). This behavior is in contrast to mesoscopic assemblies with pure power-law potentials [30] where the superfluidity depends strongly on the cluster geometry and vanishes in the bulk limit of infinite defect-free crystals [31].

The temperature dependence of f_s is shown in Fig. 2(a) for different atom numbers N and interaction strengths α but with the product $\alpha N = \text{const}$ held constant. Apparently, superfluidity extends to higher temperatures for larger values of N , which is readily understood from simple arguments. As will be explained below, the crystal structure remains unchanged for $\alpha N = \text{const}$, such that increasing N merely increases the number of atoms in each droplet. As a result, the system becomes less susceptible to fluctuations, which facilitates exchange between the mesoscopic crystal sites and, hence, leads to larger f_s . Upon rescaling the temperature with N , all data collapse on a single curve [inset of Fig. 2(a)]. This universal behavior of the crystalline order and superfluidity with respect to αN and T/N can be used to predict the system behavior for a wider range of parameters. For instance, at a typical interaction range $R_c = 2 \mu\text{m}$ and a large number of $N = 10^4$ Rb atoms, the calculations of Fig. 2 imply a crystal structure as in Fig. 2(e) with a superfluid fraction of $f_s \approx 0.4$, both persisting at a large temperature of $T \approx 350$ nK.

The local superfluid density ρ_s is also closely linked to slow trap rotations and can be obtained with QMC simulations from a local area estimator [32] of the nonclassical rotational inertia. In his seminal paper on supersolidity in helium, Leggett [5] proposed a far simpler approach to estimate the superfluid density by considering the response of a

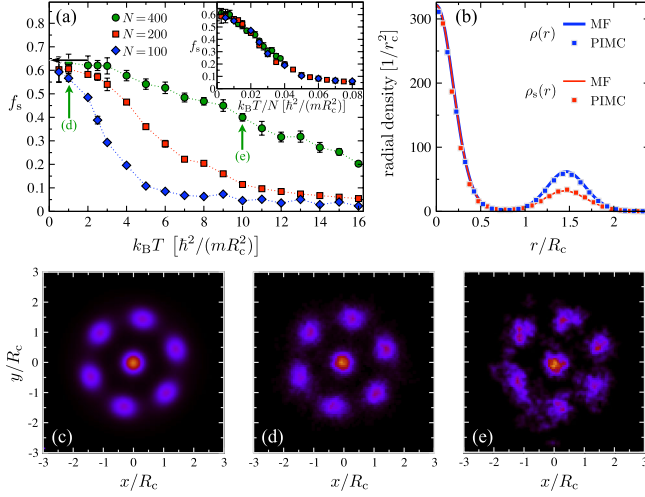


FIG. 2 (color online). (a) Temperature dependence of the superfluid fraction for different particle numbers and $\alpha N = 24500$, $\gamma = 0$, and $r_c = 2.65$. The horizontal arrow indicates the $T = 0$ MF prediction [Eq. (3)]. As shown in the inset, all data points collapse on a single curve upon scaling T by N . The vertical arrows indicate the temperatures used in (d) and (e). (b) Comparison of the radial density ρ and superfluid density ρ_s for $N = 400$. Panels (c)–(e) show the corresponding ground-state densities obtained from (a) the MF approximation Eqs. (3) and (4) and (b, c) the QMC simulations.

liquid in a slowly rotating ring-shaped container. Within a mean field (MF) approximation, simple phase matching arguments yield the radial superfluid density [5]

$$\rho_s(r) = \frac{2\pi}{\int d\varphi \rho(\mathbf{r})^{-1}} \quad (3)$$

solely in terms of the single-atom density $\rho(\mathbf{r})$, integrated over the polar angle φ . This expression provides an upper bound of the exact superfluid density $\rho_s(r)$ and offers an intuitive picture for the superfluid properties of the found droplet crystals, suggesting that the maintenance of a superfluid flow is foremost hampered by regions of low density [5,33,34]. With increasing interactions the density modulations become more pronounced such that $\rho_s(r)$ eventually vanishes, since the atoms can not pass through extended regions where $\rho(r, \varphi) \rightarrow 0$. In this strong-coupling limit that goes beyond the MF approximation, QMC simulations show that the system enters a globally insulating phase [11]. Likewise, Eq. (3) gives $\rho_s(r) = \rho(r)$ in the nonmodulated phase, i.e., a perfect superfluid.

To test this intuitive picture we also performed MF calculations, on the basis of the corresponding nonlocal Gross-Pitaevskii equation

$$i\partial_t \tilde{\psi}(\tilde{\mathbf{r}}) = \left[-\frac{\nabla^2}{2} + \frac{\tilde{r}^2}{2} - \Omega \tilde{L}_z + \gamma N |\tilde{\psi}(\tilde{\mathbf{r}})|^2 + \alpha N \int d\tilde{\mathbf{r}}' \frac{|\tilde{\psi}(\tilde{\mathbf{r}} - \tilde{\mathbf{r}}')|^2}{r_c^6 + \tilde{r}'^6} \right] \tilde{\psi}(\tilde{\mathbf{r}}), \quad (4)$$

where $\tilde{\psi}(\tilde{\mathbf{r}})$ denotes the normalized ($\int |\tilde{\psi}|^2 d\tilde{\mathbf{r}} = 1$) condensate wave function and yields the single atom density

$\rho(\mathbf{r}) = N|\tilde{\psi}(\tilde{\mathbf{r}})|^2$. Equation (4) predicts that within MF the crystal structure depends only on the product αN , as found above from the QMC simulations. At very low temperatures, the MF calculations yield virtually the same crystal structure as the QMC results cf. [Figs. 2(c) and 2(d).] In this zero-temperature limit the superfluidity approaches a constant value independent of the atom number N [see Fig. 2(a)], with αN held constant. This behavior can also be understood from Eqs. (3) and (4), which depend solely on the product αN . Indeed, the radial atomic density and superfluid densities obtained from Eqs. (3) and (4) closely reproduce the QMC results, demonstrating that Eq. (3) not only provides an upper bound [5,34] of the superfluidity but yields an accurate description of the structural and superfluid properties for the present realization of a supersolid.

Having established the predictive power of the MF approximation for $T \rightarrow 0$, we can apply Eq. (4) to rotating assemblies. Previous MF studies of rotating dipolar condensates [35] have revealed a range of different vortex lattices as a function of the dipolar interaction strength. In the present case, the ground state depends on four parameters r_c , Ω , γN and αN , which makes a complete parameter scan prohibitively demanding. Being primarily interested in the effects of the Rydberg interactions and focusing on the large- N regime, we set $\gamma N = 10^4$ [36]. In order to scan the remaining parameter space, we use the following procedure: For a given set of Ω and r_c we first calculate the ground state for $\alpha = 0$ via complex time evolution, which agrees with the results [37] for contact interactions. Subsequently, we slowly increase αN and follow the complex time evolution [10,14,37] of the BEC. This yields the “phase diagrams” depicted in Fig. 3.

In the region of small αN and Ω (SF in Fig. 3) we find a simple superfluid, with $\rho_s = \rho$ and an unstructured density profile. Upon increasing the rotation frequency above a critical value, vortices start to form and eventually arrange on a regular lattice, whose spacing decreases for increasing rotation frequency and interaction strengths (VL in Fig. 3). For small values of αN , the nonlocal character of the corresponding interaction in Eq. (4) is of minor importance, such that the total interaction can be described via an effective contact term $\gamma' = \gamma + 2\pi^2\alpha/(3^{3/2}r_c^4)$ (see Supplemental Material [29]). In this regime, we indeed find ordinary vortex lattices determined by $\gamma'N$ [see Figs. 3(a) i, 3(b) i, and 3(c) i]. With increasing αN the finite range of the dressing-induced interaction becomes important and changes the symmetry of the vortex lattice. For small r_c [Fig. 3(a)] the system is already close to the bulk limit, where one finds a transition to a honeycomb density pattern. For large r_c , finite size effects become dominant and lead to the formation of concentric rings superimposed on the underlying vortex lattice [Fig. 3(c) ii].

The finite system size also affects the crossover to supersolid states [38]. In the bulk limit, the critical interaction strength $\alpha_{2D}N$ can be linked to a roton instability of the unmodulated ground state [10] and, therefore, decreases with increasing rotation frequency (at larger Ω it increases

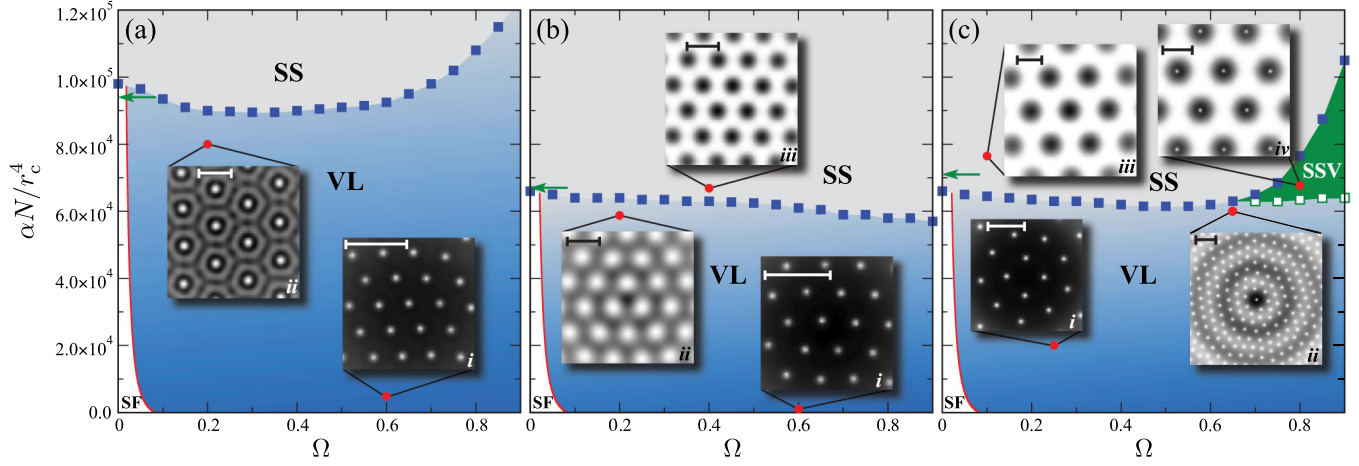


FIG. 3 (color online). “Phase diagrams” for $\gamma N = 10^4$ and (a) $r_c = 1$, (b) $r_c = 3$, (c) $r_c = 5$. The insets display ground-state density profiles at the indicated parameters, showing only the inner trap region for better visibility, where dark shading indicates high density and vice versa. The dimension of each inset is indicated by the vertical bar corresponding to a length of $5l$. The horizontal arrows at $\Omega = 0$ show the supersolid transition obtained from LDA estimates of the roton instability as described in the text.

again due to the decreasing density caused by the centrifugal potential). For small r_c values [Fig. 3(a)], the critical value at $\Omega = 0$ can thus be estimated from a local density approximation (LDA) of the roton instability, which gives $r_c^{-4} \alpha N |\tilde{\psi}(\mathbf{0})|^2 = 31.9 + 6.1\gamma$ and for the parameters of Fig. 3(a), $r_c^{-4} \alpha N = 9.3 \times 10^4$. For larger r_c values, the supersolid transition is preceded by the aforementioned ring formation. Assuming that the transition is initiated by a one-dimensional roton instability of the innermost ring, one obtains $r_c^{-4} \alpha_{1D} N = 6.7 \times 10^4$ and $r_c^{-4} \alpha_{1D} N = 7.2 \times 10^4$ for the parameters of Figs. 3(b) and 3(c), respectively, in good agreement with the numerics.

The supersolid phase (SS in Fig. 3) retains the vortices. They are, however, pushed into the low-density regions and form a honeycomb vortex lattice that does not affect the structure of the supersolid droplet crystal (see Figs. 3(b) iii and 3(c) iii). At larger r_c , on the other hand, there is an interesting competition of length scales between the supersolid crystal and the vortex lattice. For sufficiently high rotation frequencies the vortex density and, hence, the vortex–vortex interaction, exceeds a critical value at which it becomes energetically favorable to form vortices inside

the superfluid droplets [SSV in Fig. 3(c)]. As shown in Fig. 3(c) iv, the crystal structure of this additional vortex lattice is imposed by the triangular supersolid. The minimum rotation frequency, to support these states increases as r_c is reduced. Since the confinement ceases for $\Omega \geq 1$, this implies a minimum interaction range $r_c^{\min}(\gamma N)$ in order to observe the SSV states for a given contact interaction γN . For larger r_c values, the on-site number of vortices successively increases, which eventually form a mesoscopic crystal of small vortex crystals as shown in Fig. 4.

In this work, we demonstrated novel vortex transitions in a realistic model of supersolids in the regime of weak interactions and large atom numbers per blockade sphere, which is most directly accessible to experiments. Extending the present study to the regime of strong coupling, future work may address how strongly correlated supersolids can be stabilized in finite-temperature cold atom experiments, which will more closely resemble the physical mechanism thought to underlie supersolidity in He. Along these lines, the realization of the found vortex crystals in the regime of strong interactions and small particle numbers will open the way towards studying quantum Hall-like phenomena in rapidly rotating self-assembled structures. This will require a beyond-MF description of the correlated many-body dynamics induced by rapid rotation.

We thank P. Zoller and M. Boninsegni for valuable discussions. This work was supported by MURI, AFOSR, EOARD, IQOQI, the EU through NAME-QUAM, COHERENCE, and AQUTE. G. P. is supported by the European Research Council through an ERC Starting Grant.

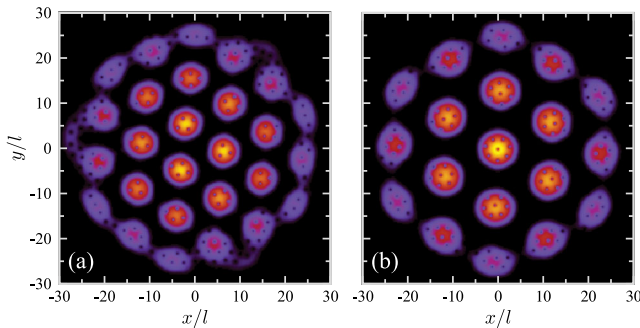


FIG. 4 (color online). Density for $\Omega = 0.8$ and (a) $r_c = 7$, $\alpha N / r_c^4 = 7.5 \times 10^4$ and (b) $r_c = 9$, $\alpha N / r_c^4 = 9 \times 10^4$.

- [1] K. W. Madison, F. Chevy, W. Wohlleben, and J. Dalibard, *Phys. Rev. Lett.* **84**, 806 (2000).
- [2] J. R. Abo-Shaeer, C. Raman, J. M. Vogels, and W. Ketterle, *Science* **292**, 476 (2001).

- [3] A. F. Andreev and I. M. Lifshitz, *Sov. Phys. JETP* **29**, 1107 (1969).
- [4] G. V. Chester, *Phys. Rev. A* **2**, 256 (1970).
- [5] A. J. Leggett, *Phys. Rev. Lett.* **25**, 1543 (1970).
- [6] E. Kim and M. H. W. Chan, *Nature (London)* **427**, 225 (2004).
- [7] E. Kim and M. H. W. Chan, *Science* **305**, 1941 (2004).
- [8] M. Boninsegni, N. V. Prokof'ev, and B. V. Svistunov, *Phys. Rev. Lett.* **96**, 105301 (2006); M. Boninsegni, A. B. Kuklov, L. Pollet, N. V. Prokof'ev, B. V. Svistunov, and M. Troyer, *Phys. Rev. Lett.* **97**, 080401 (2006); P. W. Anderson, *Science* **324**, 631 (2009); B. Hunt, E. Pratt, V. Gadagkar, M. Yamashita, A. V. Balatsky, and J. C. Davis, *Science* **324**, 632 (2009); X. Rojas, A. Hazirot, V. Bapst, S. Balibar, and H. J. Maris, *Phys. Rev. Lett.* **105**, 145302 (2010); J. D. Reppy, *Phys. Rev. Lett.* **104**, 255301 (2010); H. Choi, D. Takahashi, K. Kono, and E. Kim, *Science* **330**, 1512 (2010); S. Balibar, *Nature (London)* **464**, 176 (2010); S. S. Kim, C. Huan, L. Yin, J. Xia, D. Candela, and N. S. Sullivan, *Phys. Rev. Lett.* **106**, 185303 (2011).
- [9] K. Góral, L. Santos, and M. Lewenstein, *Phys. Rev. Lett.* **88**, 170406 (2002); V. W. Scarola and S. Das Sarma, *Phys. Rev. Lett.* **95**, 033003 (2005); K. P. Schmidt, J. Dorier, and A. M. Läuchli, *Phys. Rev. Lett.* **101**, 150405 (2008); T. Keilmann, I. Cirac, and T. Roscilde, *Phys. Rev. Lett.* **102**, 255304 (2009); K. Baumann, C. Guerlin, F. Brennecke, and T. Esslinger, *Nature (London)* **464**, 1301 (2010); B. Capogrosso-Sansone, C. Trefzger, M. Lewenstein, P. Zoller, and G. Pupillo, *Phys. Rev. Lett.* **104**, 125301 (2010); L. Pollet, J. D. Picon, H. P. Büchler, and M. Troyer, *Phys. Rev. Lett.* **104**, 125302 (2010); P.-L. Giscard and D. Jaksch, [arXiv:1108.1177](https://arxiv.org/abs/1108.1177).
- [10] N. Henkel, R. Nath, and T. Pohl, *Phys. Rev. Lett.* **104**, 195302 (2010).
- [11] F. Cinti, P. Jain, M. Boninsegni, A. Micheli, P. Zoller, and G. Pupillo, *Phys. Rev. Lett.* **105**, 135301 (2010).
- [12] L. Santos, G. V. Shlyapnikov, P. Zoller, and M. Lewenstein, *Phys. Rev. Lett.* **85**, 1791 (2000).
- [13] G. Pupillo, A. Micheli, M. Boninsegni, I. Leshanovsky, and P. Zoller, *Phys. Rev. Lett.* **104**, 223002 (2010).
- [14] F. Maucher, N. Henkel, M. Saffman, W. Królikowski, S. Skupin, and T. Pohl, *Phys. Rev. Lett.* **106**, 170401 (2011).
- [15] M. Mayle, I. Leshanovsky, and P. Schmelcher, *Phys. Rev. A* **80**, 053410 (2009).
- [16] S. Wüster, C. Ates, A. Eisfeld, and J. M. Rost, *New J. Phys.* **13**, 073044 (2011).
- [17] Y. Pomeau and S. Rica, *Phys. Rev. Lett.* **72**, 2426 (1994); C. Josserand, Y. Pomeau, and S. Rica, *Phys. Rev. Lett.* **98**, 195301 (2007); A. Aftalion, X. Blanc, and R. L. Jerrard, *Phys. Rev. Lett.* **99**, 135301 (2007); N. Sepulveda, C. Josserand, and S. Rica, *Eur. Phys. J. B* **78**, 439 (2010); S. Sacconi, S. Moroni, and M. Boninsegni, *Phys. Rev. B* **83**, 092506 (2011); X. Li, W. V. Liu, and C. Lin, *Phys. Rev. A* **83**, 021602(R) (2011).
- [18] I. Bloch, J. Dalibard, and W. Zwerger, *Rev. Mod. Phys.* **80**, 885 (2008).
- [19] E. Urban, T. A. Johnson, T. Henage, L. Isenhower, D. D. Yavuz, T. G. Walker, and M. Saffman, *Nature Phys.* **5**, 110 (2009); A. Gaëtan, Y. Miroshnychenko, T. Wilk, A. Chotia, M. Viteau, D. Comparat, P. Pillet, A. Browaeys, and P. Grangier, *Nature Phys.* **5**, 115 (2009); V. Bendkowsky, B. Butscher, J. Nipper, J. P. Schaffer, R. Löw, and T. Pfau, *Nature (London)* **458**, 1005 (2009); , , , , , , and , *Phys. Rev. Lett.* **105**, 163201 (2010); K. C. Younge, A. Reinhard, T. Pohl, P. R. Berman, and G. Raithel, *Phys. Rev. A* **79**, 043420 (2009); K. C. Younge, B. Knuffman, S. E. Anderson, and G. Raithel, *Phys. Rev. Lett.* **104**, 173001 (2010); S. D. Hogan, Ch. Seiler, and F. Merkt, *Phys. Rev. Lett.* **103**, 123001 (2009); H. Schempp, G. Günter, C. S. Hofmann, C. Giese, S. D. Saliba, B. D. DePaola, T. Amthor, M. Weidemüller, S. Sevinçli, and T. Pohl, *Phys. Rev. Lett.* **104**, 173602 (2010); J. D. Pritchard, D. Maxwell, A. Gauguier, K. J. Weatherill, M. P. A. Jones, and C. S. Adams, *Phys. Rev. Lett.* **105**, 193603 (2010); N. Saquet, A. Courmol, J. Beugnon, J. Robert, P. Pillet, and N. Vanhaecke, *Phys. Rev. Lett.* **104**, 133003 (2010); A. Schwarzkopf, R. E. Sapiro, and G. Raithel, *Phys. Rev. Lett.* **107**, 103001 (2011); M. Viteau, M. G. Bason, J. Radogostowicz, N. Malossi, D. Ciampini, O. Morsch, and E. Arimondo, *Phys. Rev. Lett.* **107**, 060402 (2011).
- [20] K. Singer, J. Stanojevic, M. Weidemüller, and R. Côté, *J. Phys. B* **38**, S295 (2005).
- [21] D. Jaksch, J. I. Cirac, P. Zoller, S. L. Rolston, R. Côté, and M. D. Lukin, *Phys. Rev. Lett.* **85**, 2208 (2000); M. D. Lukin, M. Fleischhauer, R. Cote, L. M. Duan, D. Jaksch, J. I. Cirac, and P. Zoller, *Phys. Rev. Lett.* **87**, 037901 (2001).
- [22] D. S. Petrov, M. Holzmann, and G. V. Shlyapnikov, *Phys. Rev. Lett.* **84**, 2551 (2000).
- [23] A. Görlitz *et al.*, *Phys. Rev. Lett.* **87**, 130402 (2001).
- [24] D. M. Ceperley, *Rev. Mod. Phys.* **67**, 279 (1995).
- [25] M. Boninsegni, N. Prokof'ev, and B. Svistunov, *Phys. Rev. Lett.* **96**, 070601 (2006); M. Boninsegni, N. V. Prokof'ev, and B. V. Svistunov, *Phys. Rev. E* **74**, 036701 (2006).
- [26] J. Honer, H. Weimer, T. Pfau, and H. P. Büchler, *Phys. Rev. Lett.* **105**, 160404 (2010).
- [27] P. Sindzingre, M. L. Klein, and D. M. Ceperley, *Phys. Rev. Lett.* **63**, 1601 (1989).
- [28] W. Krauth, *Algorithms and Computations* (Oxford University Press, New York, 2006).
- [29] See Supplemental Material at <http://link.aps.org/supplemental/10.1103/PhysRevLett.108.265301> for a discussion of large systems.
- [30] A. V. Filinov, M. Bonitz, and Yu. E. Lozovik, *Phys. Rev. Lett.* **86**, 3851 (2001); A. Filinov, J. Böning, M. Bonitz, and Yu. Lozovik, *Phys. Rev. B* **77**, 214527 (2008); A. E. Golomedov, G. E. Astrakharchik, and Yu. E. Lozovik, *Phys. Rev. A* **84**, 033615 (2011).
- [31] I. L. Kurbakov, Yu. E. Lozovik, G. E. Astrakharchik, and J. Boronat, *Phys. Rev. B* **82**, 014508 (2010).
- [32] Y. Kwon, F. Paesani, and K. B. Whaley, *Phys. Rev. B* **74**, 174522 (2006).
- [33] W. M. Saslow, *Phys. Rev. Lett.* **36**, 1151 (1976).
- [34] G. Biroli, B. Clark, L. Foini, and F. Zamponi, *Phys. Rev. B* **83**, 094530 (2011).
- [35] N. R. Cooper, E. H. Rezayi, and S. H. Simon, *Phys. Rev. Lett.* **95**, 200402 (2005); S. Komineas and N. R. Cooper, *Phys. Rev. A* **75**, 023623 (2007).
- [36] This value corresponds to experimental parameters of Ref. [23] for a 2D Na-BEC with $N \approx 5 \times 10^5$.
- [37] M. Tsubota, K. Kasamatsu, and M. Ueda, *Phys. Rev. A* **65**, 023603 (2002).
- [38] The transition to a mesoscopic supersolid state is signaled by an abrupt increase of the density contrast $c = 1 - \rho_{\max}/\bar{\rho}$, which we determine from the maximum particle density ρ_{\max} and the average density $\bar{\rho}$ of the atomic cloud.