Lecture Notes on Data Engineering and Communications Technologies 217

# Kazuki Takenouchi Editor

# ICGG 2024 -**Proceedings of the** 21st International Conference on Geometry and Graphics

Volume 2



# Lecture Notes on Data Engineering and Communications Technologies

Series Editor

Fatos Xhafa, Technical University of Catalonia, Barcelona, Spain

The aim of the book series is to present cutting edge engineering approaches to data technologies and communications. It will publish latest advances on the engineering task of building and deploying distributed, scalable and reliable data infrastructures and communication systems.

The series will have a prominent applied focus on data technologies and communications with aim to promote the bridging from fundamental research on data science and networking to data engineering and communications that lead to industry products, business knowledge and standardisation.

Indexed by SCOPUS, INSPEC, EI Compendex.

All books published in the series are submitted for consideration in Web of Science.

Kazuki Takenouchi Editor

# ICGG 2024 - Proceedings of the 21st International Conference on Geometry and Graphics

Volume 2



*Editor* Kazuki Takenouchi Faculty of Design Kyushu University Fukuoka, Japan

ISSN 2367-4512ISSN 2367-4520 (electronic)Lecture Notes on Data Engineering and Communications TechnologiesISBN 978-3-031-71007-0ISBN 978-3-031-71008-7 (eBook)https://doi.org/10.1007/978-3-031-71008-7

© The Editor(s) (if applicable) and The Author(s), under exclusive license to Springer Nature Switzerland AG 2024

This work is subject to copyright. All rights are solely and exclusively licensed by the Publisher, whether the whole or part of the material is concerned, specifically the rights of translation, reprinting, reuse of illustrations, recitation, broadcasting, reproduction on microfilms or in any other physical way, and transmission or information storage and retrieval, electronic adaptation, computer software, or by similar or dissimilar methodology now known or hereafter developed.

The use of general descriptive names, registered names, trademarks, service marks, etc. in this publication does not imply, even in the absence of a specific statement, that such names are exempt from the relevant protective laws and regulations and therefore free for general use.

The publisher, the authors and the editors are safe to assume that the advice and information in this book are believed to be true and accurate at the date of publication. Neither the publisher nor the authors or the editors give a warranty, expressed or implied, with respect to the material contained herein or for any errors or omissions that may have been made. The publisher remains neutral with regard to jurisdictional claims in published maps and institutional affiliations.

This Springer imprint is published by the registered company Springer Nature Switzerland AG The registered company address is: Gewerbestrasse 11, 6330 Cham, Switzerland

If disposing of this product, please recycle the paper.

# Preface

It is widely acknowledged that geometry and graphics, as subjects and tools of our perception and thought, encompass a broad range of related fields and continue to demonstrate remarkable advancements in both analog and digital realms. The International Conference on Geometry and Graphics (ICGG) is an international forum that prioritizes these themes. Since its inaugural conference in 1978, and under the auspices of the International Society for Geometry and Graphics (ISGG), it has been held regularly for over 40 years. These proceedings are from the 21st edition of the International Conference on Geometry and Graphics (ICGG 2024).

The contents of the proceedings are organized into eight parts. In the first part, we are pleased to present the reflections proposed by Prof. Luigi Cocchiarella, President of ISGG, on being a Scientific Society on Geometry and Graphics. It is followed by six parts associated, respectively, with the traditional topics of the conference that depict the wide spectrum of the related fields with remarkably different subjects, approaches, and formats. In ICGG 2024, we have added Related Topics to consider the ever-expanding scope of the subjects to which Graphics and Geometry are related and to reduce the difficulty of selecting one topic for submission among traditional topics.

- Theoretical Graphics and Geometry
- Applied Geometry and Graphics
- Engineering Computer Graphics
- Graphics Education
- Geometry and Graphics in History
- Related Topics

Then the last part is composed by the poster papers.

This edition, following the 20th edition, is published by joining the Springer Series Lecture Notes on Data Engineering and Communications Technologies (DECT), contributing to the high-quality documentation of the presentations at the conference. Moreover, to provide a smoother peer-review process and ensure publication quality in a relatively short period, the workflow from paper submission to preparation of the conference proceedings, again continuing the 20th edition's idea, involves the direct submission of full papers or poster papers. Submitted papers were reviewed by at least two reviewers, with the reviewers inviting sub-reviewers as needed. As a result, from 173 submissions from 28 countries, 110 were approved in the first review and 136 were accepted for publication after the second phase.

We hope that the contents of this proceedings and the various aspects of geometry and graphics reported here will help to promote synergistic international exchanges between different disciplines and new interdisciplinary research towards novel discoveries and innovative solutions for a better future, and that this will be a good opportunity for new researchers and educators interested in the field of diagrams and graphics to participate in our activities.

#### vi Preface

On behalf of the conference committees, we extend our heartfelt gratitude to all authors for their contributions, which have enriched the conference. Our thanks also goes to the highly competent and dedicated international program committee. Despite the demands of a very tight schedule and numerous submissions, they supported the authors by providing high-quality reviews and detailed comments that enhanced the value of the submitted papers. We also acknowledge the support of ISGG and the Japan Society for Graphic Science, JSGG. Furthermore, we are thankful for the financial support provided by JSPS KAKENHI Grant Number JP23HP0701. Finally, our sincere appreciation goes to the local committee members and the staff at the host site, who worked extremely hard with great dedication in preparing for the conference and managing it throughout its duration.

Kazuki Takenouchi Kazuya Saito

# Organization

# **Honorary Chairs**

Hellmut Stachel	Vienna University of Technology, Austria
Hirotaka Suzuki	Kobe University, Japan

# Chair

Luigi Cocchiarella	Politecnico di Milano, Italy
--------------------	------------------------------

# **Co-chairs**

Hans-Peter Schröcker	Universität Innsbruck, Austria
Kumiko Shiina	National Center for University Entrance
	Examinations, Japan
Liang-Yee Cheng	São Paulo University, Brazil

# Steering Committee: Asia/Australia/Oceania

Baoling Han	Beijing Institute of Technology, China
Kensuke Yasufuku	Osaka University, Japan
Peeraya Sripian	Shibaura Institute of Technology, Japan

# Steering Committee: Europe/Near East/Africa

Cornelie Leopold	Technical University of Kaiserslautern, Germany
Ema Jurkin	University of Zagreb, Croatia
Miklós Hoffmann	Eszterházy Károly University, Hungary

# Steering Committee: North America/South America

Aura Conci	Universidade Federal Fluminense, Brazil
Eduardo Toledo Santos	São Paulo University, Brazil
Paul Zsombor-Murray	McGill University, Montreal

# **Program Chairs**

Kazuki Takenouchi	Kyushu University, Japan
Kazuya Saito	Kyushu University, Japan

# **Program Committee**

Ai Sakaki Setsunan University, Japan Akihisa Mori Sojo University, Japan Akira Takahashi Osaka University, Japan Alejandro Isaías Flores Osorio Universidad Peruana de Ciencias Aplicadas, Peru André Tavares da Silva Universidade do Estado de Santa Catarina, Brazil Ashraf Khattab Ain Shams University, Egypt Universidade Federal Fluminense, Brazil Augusto Righetti Biljana Jovic University of Belgrade, Serbia Boris Odehnal University of Applied Arts Vienna, Austria Cornelie Leopold TU Kaiserslautern, Germany Daiva Makuteniene Vilnius Gediminas Technical University, Lithuania Daniel Lordick Technical University of Dresden, Germany Daniel Wyllie Lacerda Rodrigues Universidade Federal do Rio de Janeiro, Brazil Dina Rochman Metropolitan Autonomous University, Mexico University of Minnesota Duluth, USA Douglas Dunham Eduardo Toledo Santos University of São Paulo, Brazil Ema Jurkin University of Zagreb, Croatia Emiko Tsutsumi Otsuma Women's University, Japan Tsinghua University, China Gang Zhao Günter Maresch Paris Lodron Universität Salzburg, Austria Haiyan Yu Donghua University, China Hans-Peter Schröcker University of Innsbruck, Austria Haruyuki Yoshida Osaka Electro-Communication University, Japan Hellmuth Stachel University of Technology Vienna, Austria Hirotaka Suzuki Kobe University, Japan Hongming Cai Shanghai Jiaotong University, China Ivan Luiz de Medeiros Universidade Federal de Santa Catarina, Brazil João Carlos de Oliveira Cesar University of São Paulo, Brazil José Ignacio Rojas-Sola Universidad de Jaén, Spain Juan Manuel Villa Carrero University Francisco de Paula Santander, Colombia Jun Mitani University of Tsukuba, Japan Kohei Inoue Kyushu University, Japan Krassimira Vlachkova University of Sofia St. Kliment Ohridski, Bulgaria

ix

#### Kumiko Shiina

Kunio Kondo Laszlo Voros Liang-Yee Cheng Luciano Migliaccio Luigi Cocchiarella Magdalena Dragovic Marcelo Eduardo Giacaglia Marco Hemmerling

Marija Šimić Horvath Michal Zamboj Michihiko Fukunaga Milena Stavric Monika Sroka-Bizoń Motoharu Taneda Naoki Irie Naoki Ono Naomi Ando Naoya Tsuruta Nobuhiro Yamahata Patrícia Biasi Cavalcanti Pavel Chalmoviansky Peeraya Sripian Peng-Fei Zheng

Regiane Trevisan Pupo Régio Pierre da Silva

Reiji Tsuruno Roberta Spallone Ryuta Motegi Sande Gao Sergio Gavino Sonja Krasić Steven Nozaki Takashi Kanai Taketoshi Ushiama Ted Branoff Thaís Regina Ueno Yamada Tomohiro Tachi National Center for University Entrance Examinations, Japan Tokyo University of Technology, Japan University of Pécs, Hungary University of São Paulo, Brazil University of São Paulo, Brazil Politechnico di Milano, Italy University of Belgrade, Serbia University of São Paulo, Brazil Cologne University of Applied Sciences, Germany University of Zagreb, Croatia Charles University, Czechia Oita University, Japan Graz University of Technology, Austria Silesian University of Technology, Poland Bunka Gakuen University, Japan Industrial Technology Center of Nagasaki, Japan Kyushu University, Japan Hosei University, Japan Toyo University, Japan Tohoku University of Art and Design, Japan Universidade Federal de Santa Catarina, Brazil Comenius University Bratislava, Slovakia Shibaura Institute of Technology, Japan East China University of Science and Technology, China Universidade Federal de Santa Catarina, Brazil Universidade Federal do Rio Grande do Sul. Brazil Kyushu University, Japan Politecnico di Torino, Italy Tokai University, Japan Meisei University, Japan Universidad Nacional de La Plata, Argentina University of Nis, Serbia Pennsylvania State University, USA The University of Tokyo, Japan Kyushu University, Japan Illinois State University, USA São Paulo State University, Brazil The University of Tokyo, Japan

### x Organization

Vera Viana Viktor Mileikovskyi

Xiao Luo Yasushi Yamaguchi Željka Milin Šipuš Zhen Liu Zhendong Niu Zlatko Erjavec

# **Executive Committee**

Kazuki Takenouchi Kazuya Kojima Yosuke Morioka Kazuya Saito Maiko K. Tsujii Shingo Nakanishi Takefumi Otsu Tetsuo Kaneko Toru Ihara Universidade do Porto, Portugal Kyiv National University of Construction and Architecture, Ukraine Beijing Institute of Technology, China The University of Tokyo, Japan University of Zagreb, Croatia South China University of Technology, China Beijing Institute of Technology, China University of Zagreb, Croatia

Kyushu University, Japan Kindai University, Japan Kindai University, Japan Kyushu University, Japan Nishinippon Institute of Technology, Japan Osaka Institute of Technology, Japan Oita University, Japan Kindai University, Japan All Japan Tohsu Technical Association in Civil Engineering, Japan

# Contents

# **Applied Geometry and Graphics**

Origami-Inspired Polyhedron Sandwich with Programmable Density:	
Modeling and Design	3
Yicong Gao, Yuhan Liao, Hao Qiu, and Jianrong Tan	
Determination of Shading Reduction Factors When Shading by Rows	
of Trees	13
oleg v. sergeyenak and Tury v. Kozak	
Distribution of N Points on the Unit Sphere	21
Christian Clement,	
The Geometrical Design of Light-Environment of "Komorebi"	
with the Application of Two-Dimensional Grid Measurements of Illuminance	34
Yuta Nakamura and Miki Kozaki	
Two Simple Methods of Drawing Perspective Drawing by Measuring	
Point Method	46
Qian Zhao and Yan Zhai	
Resonant Something: Glitch Art Method Using Generative AI	53
Masasuke Yasumoto	
Hexagonal Puzzle Font	63
Tomoko Taniguchi and Ryuhei Uehara	
AI-Driven Visual Preference Biases: Exploring Future Challenges	
in Urban Planning and Building Design Matteo Cavaglià	69
A Study on Low-Resolution Architecture Through Brick Toys: Roosevelt Island Project of Oswald Mathias Ungers	81
Taisei Okawa, Daiki Furugori, Shintaro Ueno, and Yuji Katagiri	01
Representation of the Crescent Moon	93
Kenjiro Suzuki	

xii	Contents	
-----	----------	--

Trick of Doors: Threshold of Architectural Interior by Luigi Caccia	102
Dominioni Tatsuya Saeki and Yuji Katagiri	103
Architectural Triangular Plans of Gianugo Polesello Kota Makino, Kenta Kashiwazaki, and Yuji Katagiri	114
The Geometry of the Ramps in Le Corbusier Architecture Wilson Florio and Ana Tagliari	125
Several Applications of Geometric Computing in Visual Measurement Pengfei Zheng, Jingjing Lou, Xiyuan Wan, and Qingdong Luo	137
Notes on Architectural Abstraction in Poor Geometry: A Periodic Table of Schéma with Square, Triangle, Circle and Reticle	148
Graphic Tools to Simulate the Evolution of Cities: A Review of Recent Experiences from Cellular Automata to Artificial Intelligence Irene Cazzaro and Fabrizio Gay	160
Geometric Accuracy Characterization of Small-Sized Surfaces Based on Fractal Methods Shoufeng Gao, Dezheng Kong, Yanwu Feng, Yizhi Dang, Baoling Han, Wei Yang, Xianying Tong, Pei Yan, and Bin Zhao	172
A 3D Geometry Service Platform Based on Point-Cloud Towards Curved Plate Forming	187
Interior Spaces Depicted by Stanley Kubrick	194
Stone on Stone – Digital Stereotomy Benedikt Blumenröder, Eva Hagen, and Cornelie Leopold	210
Water Wave Simulation After a Bubble Rupture Nobuhiko Mukai, Natsuki Ide, Takuya Tajima, and Youngha Chang	222
BioImage Analysis of Leaf Morphology Applied in Biomimetic Geometry Design Approach Biljana Jović and Anđela Stanojević	232
Size-Scale Problem for a Foldable Chain Scissors Structure Ichiro Ario, Haicheng Ma, and Keigo Yoshida	244

Contents	xiii

Integrated Analysis of Visual Change Points along Pathways: Automation and Comparison with Image Segmentation and Isovist Representation <i>Gabriele Stancato</i>	256
Magnification Illusion in Virtual Reality Environment Peeraya Sripian and Yasushi Yamaguchi	268
Graphical Recognition of Landscape in Luang Prabang Province Using AI-Based Technology Somsaksith Sitthivan, Hirokazu Abe, Kensuke Yasufuku, and Akira Takahashi	280
Spiral Contours of Memory	291
Exploration of Wave Function Collapse Game Design Algorithm for Procedural Generation in Architecture Pedro Thiago Roque and Adriane Borda	303
A Study of a Design Support Method for Generating Revolved Mesh Shapes Using Grasshopper Shin Tsuchiya	311
Graph-Theoretic Ukulele Strumming Patterns	321
Non-linear Refinement of Point-Normal Data Using Conics	330
Transgression of the Ideal Villa Case of Kato House Taku Neichi and Yuji Katagiri	342
Kerf Bending – An Experimental Study on the Design Parameters Liang-Yee Cheng, Sérgio Leal Ferreira, and Lucas Soares Pereira	352
First Hypotheses on the Geometric Genesis of the Dome Decoration of the Church of S. Maria del Monte in Caltagirone	364
Graphics Library '4DGL' for Projection of 4D Shapes into a 3D Space Hirotaka Suzuki	376
Kansei Engineering Design Process with Morphometrics and Generative AI: Car Headlight Case	385
τακα τοπιματά, οπιχεκάζα τοπιπατά, κεικό τοπιπατά, άπα κεπ πο	

Solid Theatrical Perspective: From Archival Documents to Three-Dimensional Models	396
Inside the Metaphysical Spaces of Giorgio de Chirico Sara Antinozzi and Barbara Messina	409
Kaleidoscopic Kaleidocycle Tessellations   Tomoya Tendo and Tomohiro Tachi	421
Geometric Crystallography: Modelling and Representation of Polyhedra Pasquale Argenziano, Alessandra Avella, and Nicola Pisacane	434
Author Index	447

xiv

Contents



# Solid Theatrical Perspective: From Archival Documents to Three-Dimensional Models

Stefano Bertocci <sup>▶</sup> and Federico Cioli<sup>(⊠)</sup> <sup>▶</sup>

Department of Architecture, University of Florence, Via della Mattonaia 8, 50121 Florence, Italy {stefano.bertocci,federico.cioli}@unifi.it

Abstract. This paper presents the initial outcomes of a project focused on reconstructing the set design for the 1937 inaugural opera at the "Maggio Musicale Fiorentino" foundation in Florence, featuring Giuseppe Verdi's "Otello" with Primo Conti's scenography. Employing a meticulous methodology and archival documents, the study addresses the geometric aspects of the opera's scenes and their audience perception. Framed into a broader initiative, the project documents historical theatres in Florence, particularly the Maggio Musicale Fiorentino and Pergola theatres, aiming to revive lost or transformed spaces using graphic, photographic, and documentary materials from historical archives. The Maggio Musicale archive, dating back to 1933, provides a wealth of set design projects. The research involves the study and critical interpretation of archival documentation for the 3D virtual reconstruction of theatres and stage designs. The project foresees augmented reality applications to implement the 3D models of historical scenes, offering a novel approach to reimagining and staging historical dramas on contemporary stages. Beyond its historical value, the research yields tools for cultural and creative industries (CCIs) and education, emphasising the integration of diverse data sources for preserving cultural heritage in physical and digital spaces. The study highlights the potential of acquired data to deepen our understanding of historical theatres and transform them into immersive digital experiences.

Keywords: Scenography · cultural heritage digitalisation · descriptive geometry

# 1 Introduction

The paper presents the initial results of a project concerning the reconstruction of a set design created for the opening opera of the first edition of the "Maggio Musicale Fiorentino" foundation in Florence (Italy) in 1937. The case study is an exemplary application to refine a methodology that allowed us to study and reconstruct the geometric

aspects of the scenes in the four acts of Primo Conti's stage design<sup>1</sup> for Giuseppe Verdi's "Otello" based on archival documents, as well as aspects related to their perception by the audience. The project is part of a broader research aimed at documenting the archives of historical theatres in Florence, currently started by the historical archive of the Maggio Musicale Fiorentino<sup>2</sup> theatre and the historical archive of the Pergola theatre, two of the most significant theatrical institutions still active in the city of Florence.

The research aims to reconstruct currently lost or transformed theatrical spaces and stage areas, starting from the graphic, photographic, and documentary materials preserved in the historical archives of the involved theatrical institutions. A rich and well-organized documentary collection is maintained in the Maggio Musicale historical archive, where there is a collection of set design projects dating back to the establishment of the Maggio Musicale Fiorentino institution in 1933. A significant portion of the documents consists of floor plans and sketches representing the views from the audience, as well as detailed layouts of various technical installations and acoustic arrangements, all related to the old theatre venue that is now lost.

#### 1.1 Case Study Description: Framework and Scenic Apparatus

The first part of the research produced a virtual reconstruction of the old Teatro Comunale in Florence, located at the intersection of Corso Italia and via Magenta. This theatre has been replaced by a new construction at a different location, near the entrance of Parco delle Cascine, close to the former Leopolda Station. The building was constructed around 1860 according to the design by Telemaco Bonaiuti [4] and underwent several renovations until its abandonment and subsequent demolition in 2020. The second part of the work focuses on reconstructing the set designs created by Primo Conti for "Otello", which was performed in this theatre in 1937<sup>3</sup>.

In the initial stage, we catalogued and reproduced architectural drawings, photos, and sketches from various archives in Florence that hold documents related to the construction and subsequent modifications of the theatre architecture (Figs. 1 and 2). These

<sup>&</sup>lt;sup>1</sup> Primo Conti is an Italian Futurist artist born in Florence on October 16, 1900. From a young age, he demonstrated remarkable musical, poetry, and painting talent. Embracing Futurism in 1913, he developed a unique painting style fusing Art Nouveau, Fauvism, Expressionism, and Orphism. In 1917, after encounters with Giacomo Balla and Filippo Tommaso Marinetti, Conti officially joined the Futurist movement, contributing literary works and metaphysical-style paintings. During the 1920s, Conti explored various art forms, such as Mannerism, Exoticism, Pittura Metafisica, historical painting, and religious themes. His interests extended to the theatre and literature world, leading him to establish the Viareggio Prize in 1929. In the 1930s, he participated in designing opera house stage sets with the Maggio Musicale Fiorentino's foundation [1].

<sup>&</sup>lt;sup>2</sup> The collaboration with the Maggio Musicale Fiorentino Theatre, based on an agreement with the Department of Architecture of the University of Florence, started within the European project AURA – Auralisation of acoustic heritage sites using augmented and virtual reality, co-funded by the Creative Europe program [2, 3].

<sup>&</sup>lt;sup>3</sup> The theatre, initially constructed by a private company, came under the ownership of the Municipality of Florence in 1929. It underwent a comprehensive renovation project for lyric performances initiated in 1933 with the establishment of the Maggio Musicale.

archives include the Historical Archive of the Municipality of Florence (ASCFi), the State Archive of Florence (ASFi), the Historical Archive of the Teatro del Maggio Musicale Fiorentino, and the Archive of the Primo Conti Foundation. Subsequently, the available documents were studied and compared with bibliographic references to obtain a comprehensive overview of the documentation. This effort aimed to reconstruct the building's floor plans, elevations, and sections, defining its appearance at the time of the first performance of "Otello" as it stood before the bombing in 1944<sup>4</sup>. The research created reliable technical drawings and was completed with the three-dimensional modelling of the theatre in the 1937 version.




**Fig. 1.** Technical drawings representing the main facade on Corso Italia and a cross-sectional view illustrating the roof structure and the stage area, as it was supposed to appear according to the project by Engineer Giuntoli of 1933.

The Historical Archive of the Teatro del Maggio Musicale Fiorentino also preserved a wooden model of the stage and the scenery, a crucial element for the study. This model served as a tool during the stage design process, allowing the testing of installations on a reduced scale and evaluating lighting conditions. The wooden model played a crucial role in the comprehensive reconstruction of the theatre's interior and stage spaces, integrating the information derived from archival documents and historical pictures.


The second stage of the research involved reconstructing the sets for the four acts of "Otello" based on existing floor plans and sketches. This reconstruction primarily relied on establishing the solid perspective of the set from its flat representation of technical drawings and sketches, understanding the space in which the actual three-dimensional perspective was set.

These studies conducted for all the scenes of the four acts of "Otello" required an analysis of technical drawings starting from inverse perspective methods, leading to the reconstruction of the actual accelerated solid perspective implemented in that specific theatrical stage space.

<sup>&</sup>lt;sup>4</sup> The theatre was bombed During the Second World War, and the stage and installations were partially destroyed. It reopened for the subsequent 1945–1946 season.



**Fig. 2.** Historical photograph taken from the stage, facing towards the audience, before 1940s works. Archivio Storico del Maggio Musicale Fiorentino.



**Fig. 3.** Archive material of 1937 Giuseppe Verdi's opera "Otello" with the stage designs by the artist Primo Conti. The examined documentation includes technical floor plans, quoted elevation of the first act and sketches of the staging. Archivio Storico del Maggio Musicale Fiorentino.

Critical elements for the reverse reconstruction of the perspective included study sketches by Primo Conti, technical floor plans extracted from historical archival documentation, and dimensions of the stage and scenery from the old theatre's maquette and technical drawings (Fig. 3). However, the available documentation, consisting of 1:50 scale plans with technical details, did not include measurements for the heights of scenic elements, nor were there indications of elevations or sections. Therefore, creating reliable models with archival documentation required the development of hypotheses based on the sketches and conventions of theatrical perspective [5–8].

#### 1.2 The Study and Digitisation of Archival Documentation

The first stage of the research involved gathering the necessary documents for the study from various archives. Regarding the architectural drawings (floor plans, elevations, sections) of the theatre, the online database of the Historical Archive of the Municipality of Florence was crucial. Here, each document is dated, indicating the period to which it belongs, making it easier to define the historical phases of the building. Based on these phases, the documents were categorised into specific folders<sup>5</sup>.

What is documented as 1938, however, could also relate to 1937. Similarities are observed with the stage floor plan drawn for the placement of the set designs for the performance of "Otello", which took place during the Maggio Musicale Fiorentino in 1937. These drawings highlight differences from those dating back to 1933, implying the occurrence of possible construction work on the structure between these four years.

Furthermore, the documentation from the State Archive of Florence concerning the building, located within the Cetica collection (named after the architect who collaborated with Engineer Giuntoli on the theatre works in 1933), was crucial. In addition to the floor plans already in the Historical Archive of the Municipality of Florence, a series of photos represents the hall, entrance foyer, and building facade between Corso Italia and Via Magenta.

Additional photographs of the theatre were obtained from the archive of the Maggio Musicale Fiorentino. These capture the structure at various historical periods, including the reconstruction of the stage following the bombings of the Second World War and the demolition of the building for its reconstruction in 1956. In general, it can be asserted that the photographs have shown how the documents made available by the archive are incomplete and often not attributable to the project's final phase. Numerous differences have indeed been found between the architectural drawings and the photos. For this reason, many elements, including the structural stratigraphy of the hall roof, have been redesigned based on the observation of the images themselves.

<sup>&</sup>lt;sup>5</sup> The phases are as follows: 1862/1864 (floor plans, elevations, and sections of the Politeama Fiorentino); 1870/1875 (plan of the Politeama integrated into the urban context); 1875/1882 (sections and details of the new roof); 1930/1935 (advertising billboard); 1930/1933 (survey of the current state of the Politeama, floor plans, elevations, and project sections for the Teatro Comunale); 1938 (construction details of the hall and stage tower roof, floor plans, elevations, and sections of the theatre, perspective sketches of the spaces); 1939 (studies related to horizontal movements of the hall roof); 1947 (ground floor plan of the theatre); 1955 (stage floor plan and dimensioned section of the theatre).

Regarding the set design for "Otello", the documentation includes information provided by the archive of the Maggio Musicale Fiorentino, namely a series of floor plans for the set design related to the opera's four acts. In addition to the floor plans, a sketched section drawing of the set design for the first act, with corresponding dimensions, was examined. Other materials included pencil and coloured sketches for all four acts, sketches related to stage costumes, and the entry ticket with all the information about the opera, such as the director and conductor. To gather additional information for the set design reconstruction, a series of preparatory sketches by the artist Primo Conti were analysed in the archive of the homonymous Foundation in Fiesole.

The starting point for defining the structure of the theatre was redrawing the floor plans based on archival sources. There was insufficient data for determining the annexes, so the analysis focused on the hall and the stage tower. Each floor plan was compared with the photos from the archives, and any inconsistencies were analysed.

For the floor plans, the details of the columns and mouldings were redrawn based on the laser scanner survey of the wooden model preserved at the Historical Archive of the Teatro del Maggio Musicale Fiorentino. These details were simplified due to significant differences found in the photos. From the archival documents, only one elevation drawing of the theatre on Via Magenta was available. However, this might represent the current state of the building before the modifications of 1933–1937 or, in any case, a purely conceptual phase. The differences with the photos from the years under consideration mainly concern the right side, which should essentially replicate the design and materials of the facade on Via Corso Italia.

The Maggio Musicale Fiorentino Archive allows the performance of a laser scanner survey on the 1:20 scale model related to the backstage side of the theatre from the 1930s. A Faro Focus M70 was used for data acquisition. Each scan was linked to the previous one, meaning each had common points with the preceding one. This approach allowed merging individual point clouds obtained from each scan into a complete 3D point-cloud model by overlapping common points, scan by scan, through Leica Cyclone software. The complete point cloud was then imported into Autodesk Recap Pro software and opened in Autodesk AutoCAD, where various section planes were set up for architectural drawing. Two section planes were established: the first at 3.30 m (relative to the model's scale) for drawing the stage floor plan up to the orchestra. The redesign of the latter was crucial since the space of the mystic gulf was only hinted at in the floor plans obtained from the Historical Archive of the Municipality of Florence.

A second section plane, perpendicular to the first, was created to redraw the columns of the galleries and mouldings, later adjusted based on the photos. From this section, it was possible to verify the inclination of the stage, comparing it with that derived from the drawings of the Historical Archive. It is found to be at 3°, and this data proved essential in the subsequent virtual reconstruction of the four scenes of Othello. Additionally, the statues originally on the tympanum above the proscenium arch were documented through photogrammetry Structure from Motion (SfM) (Fig. 4). These statues are now reintegrated into the new Teatro del Maggio Musicale di Firenze spaces.



Fig. 4. 3D laser-scanner and SfM photogrammetric survey of the wooden model and statues.

# 2 The Elements of Theatrical Solid Perspective

The elements of solid perspective are the same as those of linear perspective, albeit with some exceptions. The viewpoint (PV) represents the centre of projection coinciding with the observer's eye. Generally, it is located at a distance from the ground of 1.5 m if the person is standing and 1.2 m if sitting, as in the case of theatre spectators. The visual cone intersects the picture in the field of vision (orthogonally represented with the visual circle), where the figure is projected onto the plane. Anything outside the circle will be seen in a distorted manner (aberrant vision). To avoid this, the positioning of the viewpoint concerning the width of the theatre stage is considered. Consequently, a viewpoint is chosen at a distance equal to 1.5 times the width of the stage (for a width of  $37^\circ$ ) or equal to 2 times the width of the stage (for a width of  $28^\circ$ ).

Since, in the past, it was the central stage (or royal box) that had the privileged view of the stage, the viewpoint was at a distance from the stage equal to twice the width of the stage itself. The stage plane is where the actual object to be represented is located. To accelerate the perspective (use less space for scenic representation), it is inclined relative to the geometrical plane at an angle ranging from  $3^{\circ}$  to  $5^{\circ}$ . The stage set plan will thus be represented in an accelerated perspective on the stage plane, as shown in the results of the previous survey of the backstage model. The vanishing point plane is where all lines' directions (vanishing lines) belong. If this is behind the frame, there is an accelerated solid perspective.

Conversely, a delayed solid perspective occurs if the viewpoint is between the vanishing point plane and the frame. Regarding visual perception, there is a sensation of a larger environment in the first case, while in the second, it appears smaller. The ground line (GL) represents the line of intersection between the stage plane and the ground in the frame. The horizon line (HL) indicates the line of intersection between the projecting plane (i.e., passing through the viewpoint and parallel to the ground plane), the geometrical plane, and the main plane. The principal point (V<sub>0</sub>) is the orthogonal projection of the viewpoint onto the picture. Consequently, it belongs to the visual axis. The station point (SP) is the orthogonal projection of the viewpoint onto the geometrical plane. The intersection of the visual axis determines the vanishing point (VP), the line to which it belongs, with the vanishing point plane. Once all these aspects are considered, it becomes possible to proceed with perspective restitution, which allows obtaining the actual measurements of the stage elements, ensuring the view is equal, or very similar, to that indicated by the sketch.

We thus have two representations of the same stage elements: the perspective view of the sketches, namely the frame of the perspective representation, and the plans showing the arrangements of these elements in the stage space, represented in actual size (at a scale of 1:50) on the inclined floor plane of the stage itself.

The two available documents for the reconstruction are the result of the stage construction site. Therefore, the stage plan may need to be more perfectly congruent with the perspective of the sketch as it was produced later. The process we deemed most fruitful for obtaining a three-dimensional reconstruction of the stage space and all its elements was guided by the fact that, ultimately, what matters is the audience's perception of the stage space.

Thus, we considered that the two documents could have intrinsic coherence due to continuous control carried out during the work and on the scale model of the stage space by the opera's author and director.

Every scenic element is drawn in an accelerated perspective on the plan. This implies that finding a common vanishing point for the lines belonging to the stage and the objects resting on it should be straightforward. By connecting the lines passing through at least two points of each stage element, it is concluded that there is no unique vanishing point. Even when considering the sketches, this is not easy to find, where a rigid geometric construction is lacking.

This aspect is evident in much of Primo Conti's futurist artwork. To give an example, the painting titled "Saltimbanco", housed at the Fondazione Primo Conti in Fiesole, created in 1919 with Cubist influences, showcases themes like the truncated cone turret, also seen in the first act scene of Otello.

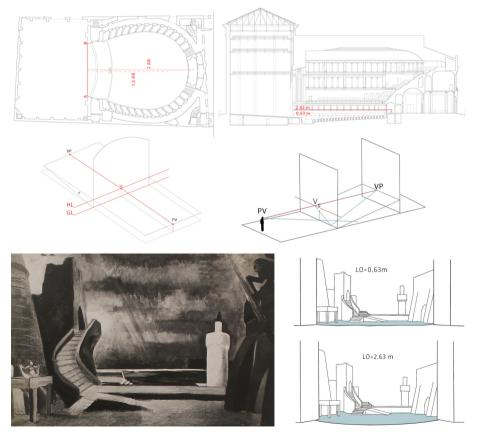
Another consideration that could be made concerns the size of the perspective projection frame. Since this coincides with the plane between the proscenium arch and the defining walls, we know the base and height measurements. The former is 17 m, while the latter, without considering the fixed backdrop, would be 16 m. However, the fixed backdrop is present and serves to frame the upper part of the scenery. This means that the height becomes 12 m. Comparing the sketches, the scene framing is rectangular and much lower in height than the width. To achieve a view as close as possible to that proposed by Primo Conti, it becomes necessary to hypothesise the presence of a movable harlequin, a curtain that, connected to the grid, could be lowered to make the height 10 m as suggested by the sketch.

#### 2.1 Geometric Reconstruction of the Theatrical Stage Designs

The starting point for defining the viewpoint position was to evaluate the two canonical distances from the frame. Considering an observer positioned at 1.5 times the width of the stage  $(1.5 \times 17 \text{ m} = 25.5 \text{ m})$ , the horizon line would be at an elevation of 0.63 m from the stage floor. This value proves to be too low when considering the framing offered by the sketch. For example, the surface of the stage floor would be much less visible. On the other hand, if we examine the case where the observer is positioned at a distance from the frame equal to twice the width of the stage  $(2 \times 17 \text{ m} = 34 \text{ m})$ , we

will obtain a horizon line height of 2.63 m and an image much more like that proposed by the sketch artist. It follows that the privileged observer sits at the centre of the royal box (Fig. 5).

The definition of the horizon and vanishing lines is determined above. It is possible to find the intersection of the projecting plane, parallel to the geometrical one and passing through PV, which we know is positioned 1.2 m above the floor of the royal box, coinciding with the horizon line on the frame. Meanwhile, the ground line is the simple intersection of the geometrical plane with the main one, a piece of information that is already available. Once all the elements of the solid perspective are defined, it is possible to proceed with the actual restitution phase of the elements of each scene. Having the plan of the scenery, given by a set of points belonging to the stage floor plane, the starting point of the projection of those lines that belong to the points and the stage floor plane. For F and 1, a line is sent that intersects the ground line at a point common to the



**Fig. 5.** Geometric analysis for the reconstruction of stage sets. Next to the sketch, two restitution tests to check the positioning of the height of the PV point of view. The hypothesis below shows the floor surface most like the sketch's.

line belonging to the stage floor plane and the frame. Connecting this to  $V_0$ , coinciding with F on the frame, we find the line (r') projection on the main plane. To find the actual position of the point on r', a projective line is sent connecting V and point 1. The point of intersection of this with the ground line, in common with the stage floor plane and the frame, is orthogonally projected onto the belonging line (r'), finding, in this way, 1'.

Its position can be verified even by considering the sectional drawing. For  $V_0$  and 1, a line is sent that intersects the frame at a point. This point is orthogonally projected until it intersects the line, in perspective, to which it belongs. Naturally, the frame, in section, must always be at a distance from V ( $V_0$ ) equal to 2 times the width of the stage (34 m).

The same reasoning applies to elevation. If the height values of each scenic element are available, proceed with their drawing. The elevation of point 1 is represented by point 2. For 2 and  $V_0$ , a projecting line intersects the main, sectioned plane at a point. This point is projected onto the line parallel to the stage floor and passes through 1'. The point of intersection between the two lines coincides with 2'. The elevation line is parallel to the frame when it belongs to planes that are parallel to it. This is true for the stage flats but not for the stage platforms, which, from a functional point of view, need to follow the incline of the stage.

Take the elevation of a staircase as an example; it is situated on a plane inclined relative to the frame. Consequently, an additional step is necessary to determine the

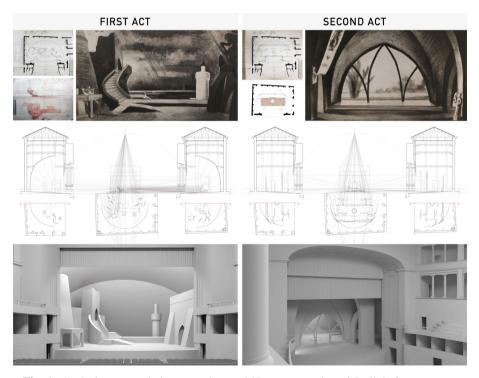



Fig. 6. Analysis, geometric interpretation, and 3D reconstruction of Otello's first two acts.

point's elevation. For point 2, a line is drawn parallel to the stage floor. This intersects the stage floor at point 3. Based on the procedures described above, the projection of point 3 onto the frame is found. As mentioned above, it is possible to see the elevation of point 3 coinciding with 2'. For 2' and 3', the line (s') parallel to the stage floor passes a line to which 1' does not belong. 2' is a point that belongs to both s' and the line representing the elevation of the stage platform. The line connecting points 2' and 1' is drawn, and the elevation of the tread is found. This process is repeated for each point until the complete elevation is obtained (Fig. 6). It is emphasised that the same procedure can be applied in reverse if a sketch is available to derive the actual elevations of scenic elements.

# 3 Conclusions

Through a collaboration with the Hochschule für Technik und Wirtschaft (HTW) in Berlin, the model of individual scenes was enhanced by developing an augmented reality experience using Microsoft HoloLens. This application allowed the reconstructed scenes to be placed on the stage of Teatro Della Pergola, which has dimensional characteristics like the one that initially hosted the opera at Teatro Comunale or Teatro del Maggio Fiorentino. This part of the project focuses on the ability to evoke historical dramas on contemporary stages through digital models created by studying documentation, authors, costumes, and theatrical works. This work could provide new tools for tourism, cultural and creative industries, and the education of younger generations.



**Fig. 7.** 3D reconstruction of the theatre façade and interiors based on the archival documentation and insertion of the first act scene of Otello within the stage.

The strategies for investigating and safeguarding tangible and intangible cultural heritage tend towards greater integration and use of acquired data, often from heterogeneous documentary materials and research areas. These data can find exciting ways




Fig. 8. Perspective views of the interior spaces and a view from the stage towards the audience.

of preservation, either through specific museum spaces or appropriate utilisation in the constantly evolving digital world<sup>6</sup> (Figs. 7 and 8).

# Credits

The paragraph 1 (Introduction), the sub-paragraph 1.1 (Case study description: framework and scenic apparatus) and the paragraph 2 (The elements of theatrical solid perspective) are written by Stefano Bertocci. The sub-paragraph 1.2 (The study and digitisation of archival documentation), the sub-paragraph 2.1 (Geometric reconstruction of the theatrical stage designs) and the paragraph 3 (Conclusions) are written by Federico Cioli. Enrica Cosentino created the technical drawings and 3D models.

# References

- 1. Toti, C.: Primo Conti. Capolavori del Futurismo e dintorni. Firenze, Polistampa (2009)
- Bertocci, S., Lang, F., Sauter, C., Sieck, J., Shakhovska, N.: Il progetto AURA: proposta di auralizzazione di alcuni teatri europei per la creazione di paesaggi sonori virtuali, Paesaggio Urbano – Urban Design 2(2), 84–89 (2021)
- Lumini, A., Cioli, F.: Project AURA: acoustic simulation of theatre halls from digital survey to virtual reconstruction, In: Picchio, F. (ed.) Digital & Documentation Vol. 5 - From Virtual Space to Information Database, pp. 78–93 (2023)

<sup>&</sup>lt;sup>6</sup> From the perspective of the architectural heritage of theatres, an interesting example is the Teatro San Cassiano in Venice. Built in 1637, it was the first to open its doors to a paying audience, transforming opera into a public spectacle. The proposed project in Venice involves a faithful reconstruction of the destroyed theatre, based on meticulous scientific research of archival material, to create a Global Center for the study and explorative experimentation of historically accurate performances of Baroque opera [Link to the website: https://www.teatrosancassiano.it/it]. In the context of studying archival material and reconstructing the historical elements critical to the birth of the work, we find the project for rebuilding the first Baroque opera in history, "Euridice". The project aims to virtually resurrect the opera for contemporary appreciation, despite the spatial and acoustic elements of the original being no longer accessible, as the venue where the opera was performed no longer exists. The project results have been published in the volume "Staging Euridice" [9].

- 4. Roselli, P., Romby, G.C., Fantozzi Micali, O.: I teatri di Firenze. Bonechi, Firenze (1978)
- Amoruso, G., Sdegno, A., Manti, A.: Surveying and 3D modelling of the andrea palladio's Teatro Olimpico in Vicenza. First Studies on Geometric Analysis and perspectives. In: Marcos, C. (eds.) Graphic Imprints. EGA 2018. Springer, Cham (2019) https://doi.org/10.1007/978-3-319-93749-6\_35
- 6. Ciammaichela, M.: Scenography and perspective in sixteenth and seventeenth centuries in Venice. La scuola di Pitagora editrice, Napoli (2021)
- Ciammaichella, M.: Temporary theatres and andrea palladio as a set designer. Nexus Netw. J. 21(2), 209–225 (2019)
- 8. Pagliano, A.: Il disegno dello spazio scenico. Prospettive illusorie ed effetti luminosi nella scenografia teatrale. Hoepli, Milano (2002)
- 9. Carter, T., Fantappiè, F.: Staging Euridice theatre, sets, and music in late Renaissance Florence. Cambridge University Press, Cambridge (2021)

# **Author Index**

### A

Abe, Hirokazu 280 Aker, Scott Lowell 291 Albini, Giovanni 321 Ando, Naomi 194 Antinozzi, Sara 409 Argenziano, Pasquale 434 Ario, Ichiro 244 Avella, Alessandra 434

#### B

Bertocci, Stefano 396 Blumenröder, Benedikt 210 Borda, Adriane 303

#### С

Cai, Hongming 187 Cavaglià, Matteo 69 Cazzaro, Irene 160 Chalmovianský, Pavel 330 Chang, Youngha 222 Cheng, Liang-Yee 352 Cioli, Federico 396 Clemenz, Christian 21

## D

Dang, Yizhi 172 Dong, Yanjun 187

#### F

Feng, Yanwu 172 Ferreira, Sérgio Leal 352 Floriano, Laura 364 Florio, Wilson 125 Furugori, Daiki 81

#### G

Gao, Shoufeng 172 Gao, Yicong 3 Gay, Fabrizio 160

# H

Hagen, Eva 210 Hamajová, Klaudia 330 Han, Baoling 172 He, Yanjun 187

# I

Ide, Natsuki 222 Ishihara, Keiko 385 Ishihara, Shigekazu 385 Ishihara, Taku 385 Ito, Ken 385

# J

Jović, Biljana 232

# K

Kashiwazaki, Kenta 114 Katagiri, Yuji 81, 103, 114, 148, 342 Kong, Dezheng 172 Kozak, Yury V. 13 Kozaki, Miki 34

#### L

Leopold, Cornelie 210 Liao, Yuhan 3 Liu, Wei 187 Liuzzo, Mariangela 364 Lou, Jingjing 137 Luo, Qingdong 137

#### M

Ma, Haicheng 244 Makino, Kota 114 Messina, Barbara 409 Mukai, Nobuhiko 222

### Ν

Nakamura, Yuta 34 Neichi, Taku 342

© The Editor(s) (if applicable) and The Author(s), under exclusive license to Springer Nature Switzerland AG 2024 K. Takenouchi (Ed.): ICGG 2024, LNDECT 217, pp. 447–448, 2024. https://doi.org/10.1007/978-3-031-71008-7

### 0

Ohmura, Takahiro 148 Okawa, Taisei 81

#### Р

Pereira, Lucas Soares 352 Pisacane, Nicola 434

#### Q

Qiu, Hao 3

#### R

Roque, Pedro Thiago 303

# S

Saeki, Tatsuya 103 Sergeychuk, Oleg V. 13 Sitthivan, Somsaksith 280 Sripian, Peeraya 268 Stancato, Gabriele 256 Stanojević, Anđela 232 Suzuki, Hirotaka 376 Suzuki, Kenjiro 93

#### Т

Tachi, Tomohiro 421 Tagliari, Ana 125 Tajima, Takuya 222 Takahashi, Akira 280 Tan, Jianrong 3 Taniguchi, Tomoko 63 Tendo, Tomoya 421 Tong, Xianying 172 Tsuchiya, Shin 311

#### U

Uehara, Ryuhei 63 Ueno, Shintaro 81

#### W

Wan, Xiyuan 137

# Y

Yamaguchi, Yasushi 268 Yan, Pei 172 Yang, Wei 172 Yasufuku, Kensuke 280 Yasumoto, Masasuke 53 Yoshida, Keigo 244 Yu, Haiyan 187

# Z

Zhai, Yan 46 Zhao, Bin 172 Zhao, Qian 46 Zheng, Pengfei 137